<< go back 0

A TEREX BRAND

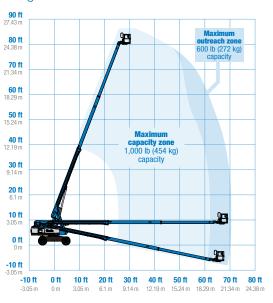
AERIAL TITANS click to return to website Self-Propelled Telescopic Booms

S°-80 HF & S°-85 HF

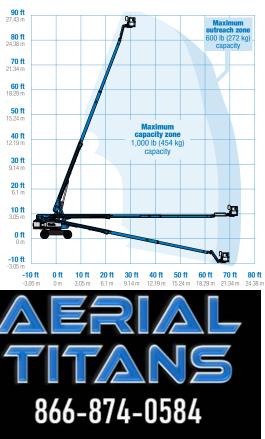
Specifications

Models	S-80 HF		S-85 HF		
Measurements	US	Metric	US	Metric	
Working height maximum*	86 ft	26.21 m	91 ft	27.74 m	
Platform height maximum	80 ft	24.38 m	85 ft	25.91 m	
Horizontal reach maximum	68 ft 6 in	20.88 m	72 ft 6 in	22.10 m	
Below ground reach	5 ft 6 in	1.68 m	8 ft 8 in	2.64 m	
🛦 Platform length - 8 ft model	3 ft	0.91 m	3 ft	0.91 m	
Platform length - 6 ft model	2 ft 6 in	0.76 m	2 ft 6 in	0.76 m	
🛕 Platform width - 8 ft model	8 ft	2.44 m	8 ft	2.44 m	
Platform width - 6 ft model	6 ft	1.83 m	6 ft	1.83 m	
🛕 Height - stowed	9 ft 2 in	2.80 m	9 ft 2 in	2.80 m	
Length - stowed	37 ft 1 in	11.23 m	40 ft 7 in	12.37 m	
Length - transport (jib tucked under)			33 ft 8 in	10.25 m	
🛕 Width	8 ft 6 in	2.59 m	8 ft 6 in	2.59 m	
🛕 Wheelbase	9 ft 4 in	2.85 m	9 ft 4 in	2.85 m	
🔥 Ground clearance - center	15.8 in	40 cm	15.8 in	40 cm	
Productivity					
Maximum lift capacity - unrestricted	600 lb	272 kg	600 lb	272 kg	
- restricted	1,000 lb	454 kg	1,000 lb	454 kg	
Platform rotation	160°		160°		
Vertical jib rotation			133°		
Turntable rotation	360° continuous		360° continuous		
Turntable tailswing	5 ft 3 in	1.6 m	5 ft 3 in	1.6 m	
Drive speed - stowed	3.0 mph	4.8 km/h	3.0 mph	4.8 km/h	
- raised/extended	0.5 mph	0.2 m/s	0.5 mph	0.2 m/s	
Gradeability - stowed**	45%		45%		
Tilt sensor activation	front to back: 4.5° and side to side: 4.5°				
Turning radius: inside	12 ft	3.66 m	12 ft	3.66 m	
outside	21 ft 6 in	6.55 m	21 ft 6 in	6.55 m	
Controls	12V DC proportional 12V DC proportional		ortional		

Range Of Motion S-80 HF



Range Of Motion S-85 HF



WWW.AERIALTITANS.COM

600 lb	272 kg	600 lb	272 kg
1,000 lb	454 kg	1,000 lb	454 kg
160°		160°	
		133°	
360° continuous		360° continuous	
5 ft 3 in	1.6 m	5 ft 3 in	1.6 m
3.0 mph	4.8 km/h	3.0 mph	4.8 km/h
0.5 mph	0.2 m/s	0.5 mph	0.2 m/s
45%		45%	
front to back: 4.5° and side to side: 4.5°			
12 ft	3.66 m	12 ft	3.66 m
21 ft 6 in	6.55 m	21 ft 6 in	6.55 m
12V DC proportional		12V DC proportional	
Air filled 41/18LL x 22.5, 20 ply		Air filled 41/18LL x 22.5, 20 pl	
	1,000 lb 160° 360° continu 5 ft 3 in 3.0 mph 0.5 mph 45% front to back 12 ft 21 ft 6 in 12V DC prope	1,000 lb 454 kg 160° 360° continuous 5 ft 3 in 5 ft 3 in 1.6 m 3.0 mph 4.8 km/h 0.5 mph 0.2 m/s 45% front to back: 4.5° and side to side 12 ft 3.66 m 21 ft 6 in 6.55 m 12V DC proportional	1,000 lb 454 kg 1,000 lb 160° 160° 133° 360° continuous 360° continu 5 ft 3 in 1.6 m 5 ft 3 in 3.0 mph 4.8 km/h 3.0 mph 0.5 mph 0.2 m/s 0.5 mph 45% 45% front to back: 4.5° and side to side: 4.5° 12 ft 3.66 m 12 ft 21 ft 6 in 6.55 m 21 ft 6 in 12V DC proportional 12V DC prop

Power

Power source	1.	74 hp (55 kW) Deutz turbo diesel, Tier 4f, 2.9 L 58 hp (43.25 kW) Perkins turbo diesel, Tier 4, 404D-22T					
	70 hp (52.2 k	70 hp (52.2 kW) GM gas/LPG 3.0L					
Auxiliary power unit	12V DC		12V DC				
Hydraulic tank capacity	40 gal	150 L	40 gal	150 L			
Fuel tank capacity - diesel	35 gal	132 L	35 gal	132 L			
- gas/LPG	30 gal	114 L	30 gal	114 L			

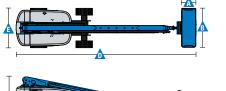
35,500 lb

Weight***



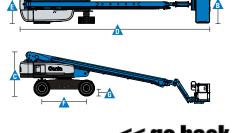
ANSI A92.20, CSA B354.6, EN 280, AS 1418.10

16,103 kg



FG

www.genielift.com



38,000 lb

<< go back

17,237 kg

<< go back



Self-Propelled Telescopic Booms

S°-80 HF & S°-85 HF

Features

Standard Features

Measurements

S-80 HF

- 86 ft (26.38 m) working height
- 68 ft 6 in (20.88 m) horizontal reach
- 600 lb (272 kg) unrestricted and 1,000 lb (454 kg) restricted lift capacity

S-85 HF

- 91 ft (27.74 m) working height
- 72 ft 6 in (22.10 m) horizontal reach
- 600 lb (272 kg) unrestricted and 1,000 lb (454 kg) restricted lift capacity

Productivity

- Self-leveling platform
- 160° hydraulic platform rotation
- Proportional joystick controls
- Drive enable
- AC power cord to platform
- Horn
- Hour meter
- Tilt alarm
- Descent alarm
- 360° continuous turntable rotation
- Positive traction four wheel drive
- Two speed wheel motors
- Platform Load sense system
- Entry Toeboard
- Hydraulic oil cooler
- Alarm package
- Lift Tools[™] Work Tray
- Lift Connect[™] Telematics
- Lift Guard[™] Contact Alarm
- Active oscillation

Power

- 12V DC auxiliary power
- Anti-restart engine protection
- Auto engine fault shutdown

Genie United States

6464 185th Ave. NE Redmond, WA 98052 Telephone +1 (425) 881-1800 Toll Free in USA/Canada +1 (800)-536-1800 Fax +1 (425) 883-3475

Easily Configured To Meet Your Needs

Platform Options

- Steel 6 ft (1.83 m) dual entry with side swing gate
- Steel 8 ft (2.44 m) tri-entry with side swing gate (standard)

Jib Options

- Non-jib (S-80 HF only)
- 5 ft (1.52 m) jib boom (S-85 HF only)

Engine Options

- 74 hp (55.18 kW) Deutz turbo diesel T4f* (standard)
- 58 hp (43.25 kW) Perkins turbo diesel T4f*
- 70 hp (52.2 kW) GM gas/LPG

Options & Accessories

Productivity Options

- Lift Guard Platform Mesh Half
- Lift Guard Platform Mesh Full
- Lift Guard Platform Mesh Screen (8ft platform only)
- Platform top auxiliary rail
- Lift Power[™]
 - 3 kW AC Generator
 - 12 kW 240 V / 60 Hz Welder Ready package
 - 12 kW Welder Equipped, Select Lincoln or Miller (12 kW options include a fire extinguisher and fireproof sleeves)
- Lift Tools Access Deck*
- Lift Tools Expo Installer*
- Air line to platform
- Specialty hydraulic oil (cold weather, fire resistant, or biodegradable)
- Hostile environment kit
- Deluxe hostile environment kit
- Aircraft protection package (6 ft platform only)
- Thumb rockersteer
- Panel cradle package
- Lockable platform control box covers
- Tow package
- Work light package
- Operator Protective Structure**
- Fall Arrest Bar

Power Options

- Cold Weather Packages
- Diesel scrubber/muffler (catalytic muffler)
- LPG tank only, steel, 33.5 lb (15.19 kg) capacity
- Intake air pre-cleaner
- Positive air shutoff system (Deutz engine only)

* Also available as Tier 4i in limited regions ** Available through aftermarket parts only

866-874-0584 www.aerialtitans.com



Effective Date: December, 2019. Product specifications and prices are subject to change without notice or obligation. The photographs and/or drawings in this document are for illustrative purposes only. Refer to the appropriate Operator's Manual for instructions on the proper use of this equipment. Failure to follow the appropriate Operator's Manual when using our equipment to otherwise act irresponsibly may result in serious injury or death. The only warranty applicable to our equipment is the standard written warranty applicable to the particular product and sale and we make no other warranty, express or implied. Products and services listed may be trademarks, service marks or trade names of Terex Corporation or the subsidiaries. © 2019 Terex Corporation.

